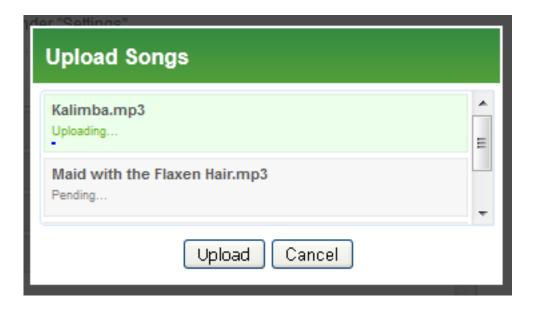
Auto DJ

Getting started with the Auto DJ

Introduction

VosCast provides a free Auto DJ service with each server that it provides. The Auto DJ is considered as a seperate feature and has its own <u>terms of service</u>.

Uploading songs



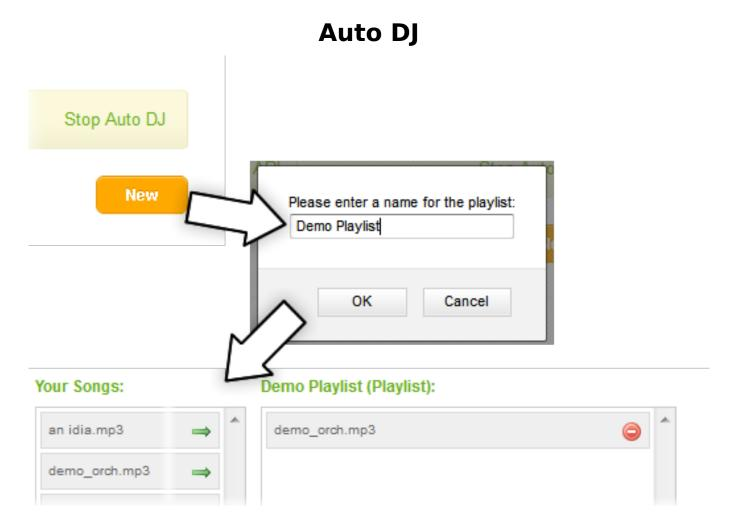
Playlists and Schedules

By default, the Auto DJ will play all items uploaded to the Auto DJ in a continuousloop in the order on the Manage Music page until manually stopped. You can fine tune this by creating playlists and schedules.

Creating a playlist

MP3s can be placed into one or multiple playlists. You can then use this playlists in the scheduler. To create a new playlist:

- 1. Navigate to the <u>playlists</u> page
- 2. Click the orange New button
- 3. Enter a name for the playlist. This name for your convenienceand won't be shown to listeners.
- 4. Select the newly created playlist from the list of all playlists
- 5. Use the green arrows to copy MP3s into the playlist



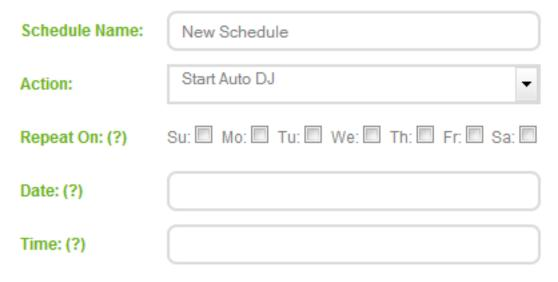
Creating new schedules

The scheduler can perform three tasks at times you set:

- 1. Start the Auto DJ.
- 2. Stop the Auto DJ.
- 3. Play a playlist.

You can set each task to repeat on any combination of days, or one off on a specific date. The Auto DJ uses <u>Mountain Standard Time (MST)</u> and observes day light savings time. To calculate the time difference between MST and your timezone, you can use services such as <u>Wolfram Alpha</u>.

Auto DJ



Schedule Name:

New Schedule

When setting a playlist to run, there are a number of other options to consider:

| Action: | Play Playlist 🔻 | | | |
|--------------------|------------------------|-----------|-----------------------------------|-----------------|
| Select a Playlist: | (The specified playlis | st will b | used for the schedule). | |
| mashups | | | | ^ |
| oroyalty free mu | sic | | | |
| Demo Playlist | | | | |
| | | | | |
| | | | | |
| | | | | |
| | | | | * |
| Loop at end: | Yes | • | Repeat On: (?) Su: Mo: Tu: We: Th | : V Fr: V Sa: V |
| Shuffle Playlist: | No | • | Start Date: (?) | |
| Priority: (?) | 1 | • | End Date: (?) | |
| Play at: | Specific Time(s) | • | Start Time: (?) | |
| | | | Duration: (?) Hours: Minutes: | |

Page 3 / 4
(c) 2025 VosCast <support@voscast.com> | 2025-07-01 04:21

Auto DJ

Loop at end: Specify if the playlist will restart if the end of the playlist is reached before the duration of the event is completely fulfilled.

Shuffle Playlist: Specify if the playlist should be shuffled when being played.

Priority: Specify the priority of the playlist when a playlist event overlaps with that of another event. 1 is the lowest priority, 9 is the highest.

Please note: Playlist events are queued up instead of being activated immediately so if you have a 'jingle' playlist then this would not be played until the currently playing file has completed playing and has not been pushed down the queue by a higher priority playlist event. This is something you need to take into account if you want to have a jingle play every 10 minutes but none of the files have a roughly standard duration.

Unique solution ID: #1037

Author: Bryan

Last update: 2020-10-28 20:58